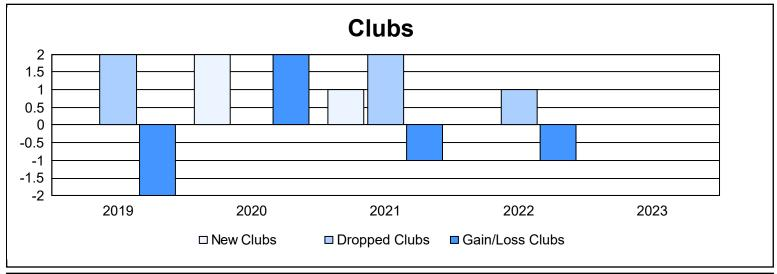
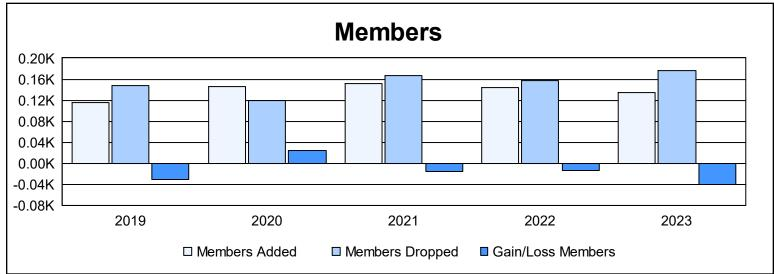
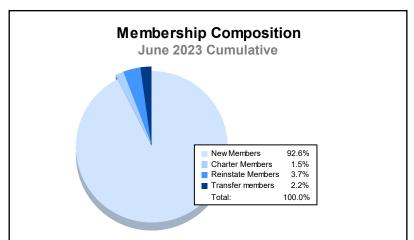
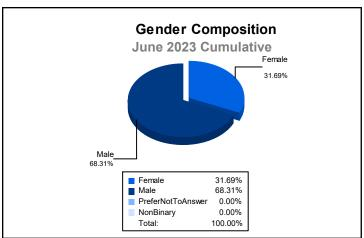
District 20 N As of June 2023 Cumulative

Year	New Clubs	Dropped Clubs	Gain/ Loss Clubs	New Members	Charter Members	Reinstate Members	Transfer Members	Total Member Added	Total Members Dropped	Gain/ Loss Members
2018-2019	0	2	-2	99	0	6	11	116	147	-31
2019-2020	2	0	2	71	60	8	6	145	120	25
2020-2021	1	2	-1	102	29	14	6	151	167	-16
2021-2022	0	1	-1	126	1	8	8	143	157	-14
2022-2023	0	0	0	125	2	5	3	135	176	-41
Average	1	1	0	105	18	8	7	138	153	-15









MBR0065 Page 2 of 2 5/10/2024 0:27:21PM